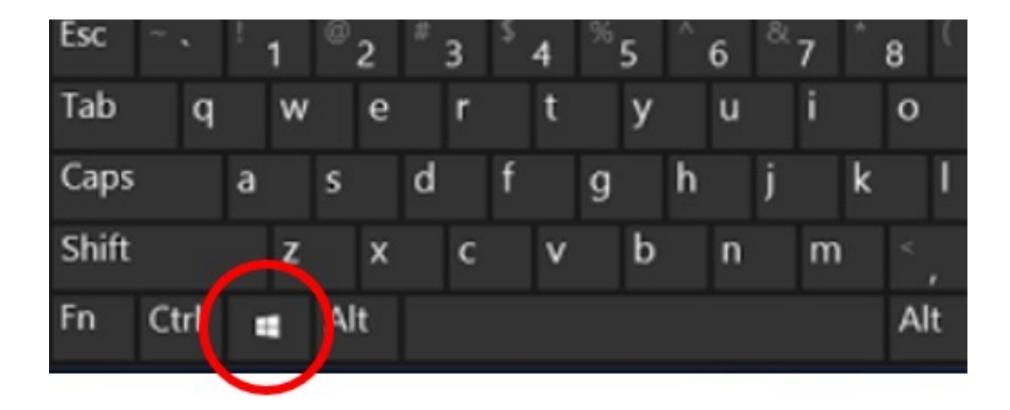
Keyboard and mouse tips and tricks

Mendlesham Computer Club

By Giles Godart-Brown

The Windows key



The Windows key 1 of 4



Windows	Mac	Action
ây (Open or close Start Menu.
A A		Open Action centre.
💦 C	space	Open Cortana in listening mode, (hold the keys down for Siri on Mac)
St D		Display and hide desktop.
ໃ ້ E		Open File Explorer.
👫 G		Open Game bar when game is open
💦 н		Open the Share charm.
		Open Settings.
лу к		Open the Connect quick action.

The Windows key 2 of 4



Win	ndows	Mac	Action
	L	G G G G G G G G G G G G G G G G G G G	Lock your PC or switch accounts.
/y /y	М		Minimize all windows.
	R		Open Run dialog box.
~;	S	^x space	Open Search.
	U		Open Ease of Access Center.
	Х		Open Quick Link menu.
	number		Open the app pinned to the taskbar in the position indicated by the number.

The Windows key 3 of 4




Windows	Mac	Action
<i>**</i> +		Snap app windows left.
<i>\$</i> ;		Snap app windows right.
<i>**</i> †		Maximize app windows.
<i>i</i> ,	Command m	Minimize app windows.
ây -		Temporarily peek at the desktop.
		Add a virtual desktop.
		Switch between virtual desktops.
F4		Close current virtual desktop.
🐮 Enter		Open Narrator.

The Windows key 4 of 4



Windows	Mac	Action
Home		Minimize all but the active desktop window (restores all windows on second stroke).
PrtScn	command C	Capture a screenshot and save in Screenshots folder (desktop on Mac).
Shift		Stretch the desktop window to the top and bottom of the screen.
Tab		Open Task view.
// +		Zoom in using the magnifier.
<i></i>		Zoom out using the magnifier.

The Control Key



The Control Key – Ctrl

Ctrl


Windows	Mac	Action
Ctrl C	E C	Copy selected items to clipboard.
Ctrl X	Ecommand X	Cut selected items.
Ctrl V	Ecommand	Paste content from clipboard.
Ctrl a	ecommand a	Select all content.
Ctrl Z	E Command	Undo an action.
Ctrl y	E Y	Redo an action.
Ctrl p	command p	Print
Ctrl Esc	€ command	Delete the selected item and move it to the Recycle Bin.
Ctrl Shift		Open the Start Menu.
		Switch the keyboard layout.

The Control Key – Ctrl

Ctrl

Windows	Mac	Action
Ctrl Shift Esc		Open Task Manager.
	€ command	Close the active window.
Ctri Ait Tab	€ command →	View open apps

The Alt Key



The Alt Key



Windows	Mac	Action
Alt Shift Esc		Open Task Manager.
Alt Tab	ft command	Switch between open apps.
Alt		Go back.
Alt		Go forward.
Alt PageUp		Move up one screen.
Alt PageDown		Move down one screen.

Mac Special Keys

Mendlesham Computer Club

By Giles Godart-Brown

The Mac Command key





Mendlesham Computer Club

The Mac Command key



Мас	Action
St d	Duplicate selected items
St command	Eject selected volume
f command	Find
St command	Hide windows
St command	Display info on the selected item
38 command	Show view options for the selected item
SB k	Show the connect to server dialogue
98 command	Create an alias for the selected item
command n	New window

The Mac Command key



Мас	Action
Command O	Open selected items
B p	Print
Command r	Show the original of selected alias
Command t	Add selected item to sidebar
St command	Display info on the selected item

Questions

Mendlesham Computer Club

By Giles Godart-Brown

The Windows icon



Mendlesham Sempater Club